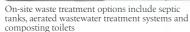



## 6 Wastewater reuse











Water sensitive development involves simple design and management practices that take advantage of natural site features and minimise impacts on the water cycle. It is part of the contemporary trend towards more 'sustainable' solutions that protect the environment. This Water Sensitive Practice Note gives a general introduction to the options available for on-site waste water treatment and re-use





#### Introduction

The majority of water used for indoor domestic purposes is discharged after use as 'wastewater'. Wastewater can be collected by a reticulated sewage system and treated at a conventional wastewater treatment plant. Alternatively, it can be collected, treated and re-used on-site, thereby promoting more efficient water use. This has many significant economic and environmental benefits for the community. However, on-site reuse of domestic wastewater is subject to various restrictions due to concerns about effluent quality, maintenance and health issues.

# Types of wastewater

There are two main types of domestic wastewater:

- Blackwater wastewater from the toilet
- Greywater all other domestic waste water, including wastewater from bathrooms, kitchens and laundries.

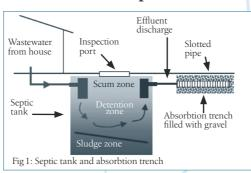
A typical household discharges approximately 35 litres of blackwater, and 105 litres of greywater, per person per day. The potential for on-site treatment and reuse will depend on its quality. Greywater contributes about 65% of the volume of domestic wastewater, 70% of the phosphorus, and 63% of the BOD (biological oxygen demand), whilst blackwater contributes about 35% of the volume of

wastewater, 61% of suspended solids, 82% of nitrogen and 37% of BOD.

The potential presence of pathogens in greywater is substantially lower than in blackwater. However, several authors have shown that greywater may contain pathogens. Thus, both greywater and blackwater require adequate treatment before onsite reuse.

On-site treatment and reuse options include septic tanks, aerated systems, and greywater reuse systems. These options are mainly applicable to rural and rural-residential locations.

# **Common Techniques**



#### Septic tanks

Septic tanks are widely used throughout Australia in areas without reticulated sewerage. About 12% of all households nationally rely on septic tanks. The conventional system involves the underground installation of a concrete tank and an absorption trench (see Figure 1).

Wastewater is partially treated in the septic tank by anaerobic processes. These remove about 30% of phosphorus, 20% of nitrogen, 60% of susphorus, 20% of nitrogen, 60% of nitrogen, 60% of susphorus, 20% of nitrogen, 60% of susphorus, 20% of nitrogen, 60% of nitrogen, 60

## 6 Wastewater reuse

pended solids, 50% of BOD, and reduce the concentration of biological contaminants. Final treatment occurs via an absorption trench. The effluent then percolates to the soil where it is subject to further contaminant removal processes by soil organisms before reaching surface or ground waters.

Guidance for the design of septic tanks and the disposal of effluent from on-site wastewater treatment systems is provided in Australian Standards AS1546 and AS1547 respectively. Installation of a septic tank requires approval from the lo-

cal council. Ongoing operation also requires council approval and regular inspection.

About 40% of septic systems have been found to be not operating correctly, thereby contributing nutrients to waterways and causing significant water management problems.

Common reasons for failure of septic tank and absorption trench systems are:

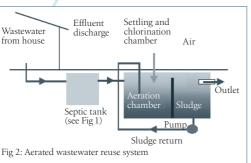
- The volume of wastewater discharged to the septic tank is greater than its design volume.
- Failure to periodically remove sludge from the septic tank.
- Insufficient area of absorption trench to accept effluent from the septic tank.
- Inappropriate soil type for absorption of effluent.

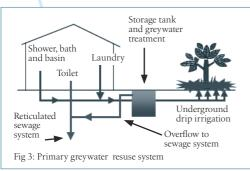


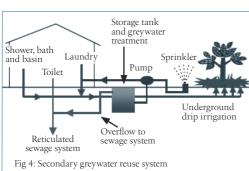


#### Aerated systems

There are a number of different aerated wastewater treatment systems available for on site management and reuse of wastewater. These systems rely on mechanical devices to mix, aerate and pump the effluent, subjecting it to accelerated aerobic and anaerobic decomposition using one or two tanks (see Figure 2).







Provided that the required management and maintenance regimes are adhered to, including periodic sludge removal, the effluent should be clear and odourless, and meet health guidelines. Effluent quality should be better than 30 mg/l suspended solids concentration, 20 mg/l BOD5, 0.5 mg/l free residual chlorine and 10 organisms per 100 ml for faecal coliforms. It can then be disposed of by surface

or underground irrigation. A minimum irrigation area of 200 m2 is usually required.

# Greywater reuse systems

There are two main types of greywater reuse systems: primary and secondary systems. In a primary system, greywater is collected and distributed by gravity or a pump for underground lawn and garden watering (see Figure 3).

Careful selection of detergents and washing products is required to minimise possible harmful impacts on plants or soil due to accumulation of salts, nutrients and trace metals. A guide to suitable detergents is provided by Mobbs (1998). As untreated greywater may contain harmful bacteria, it should not be applied directly to vegetables.

Secondary systems incorporate a storage tank for greywa-

#### 6 Wastewater reuse

ter treatment. This supplies greywater for toilet flushing and garden irrigation via a pump (see Figure 4). The system can also supply underground drip irrigation of garden areas.

#### Useful contacts

CSIRO Urban Water Program: www.dbce.csiro.au/urbanwater.

Michael Mobbs:

www.sustainablehouse.com.au.

BDP Environment Design Guide: The Royal Australian Institute of Architects.

#### References

Deeks, B. & Milne, T., 2005, 'WSUD Engineering Procedures for Stormwater Management in Southern Tasmania 2005', Derwent Estuary Program, Department of Primary Industries Water and Environment, Hobart.

Geary, P.M. (1994). 'Soil survey and the design of wastewater disposal systems', *Australian Journal of Soil and Water Conservation* 7(4), 16-23.

Geary P.M. (1998). 'Domestic waste-water: treatment and reuse', in *Environment Design Guide*. Royal Australian Institute of Architects.

McQuire, Stuart (1995). Not Just Down the Drain: a guide to re-using and treating your household water. Friends of the Earth, Collingwood Vic.

Mobbs M., (1998). Sustainable House. Choice Books, Sydney. National Health and Medical Research Council (1996). Australian Drinking Water Guidelines. Commonwealth of Australia. Sydney.





Palmer, N., Lightbody, P., Fallowfield, H., & Harvey B. (2001). Australia's Most Successful Alternative to Sewerage: South Australia's Septic Tank Effluent Disposal Schemes. Local Government of South Australia.

Standards Australia (1994). AS1547: Disposal Systems for Effluent from Domestic Premises, Standards Australia, Homebush, NSW.

Standards Australia (1998). AS/NZS 1546: On-site Domestic Wastewater Treatment Units. Standards Australia, Homebush, NSW.

## 6 Wastewater reuse

#### © Hobart City Council, 2006

No part of this document is to be copied, published or stored in any retrieval means (electronic or otherwise) for financial gain.

However, you are welcome to reproduce material contained in this publication for non-commercial use without formal permission or charge, provided that you give acknowledgment to the document and the Hobart City Council as author and publisher.

